


#### Group

- ⊕ A group can consist of 2-5 people at maximum
- More than 5 people are not allowed



#### Group and Presentation

- @Presentation can be given by minimum two students and maximum by whole group.
- @Faculty can ask students to come and present, in any order, so you all must prepare



# Marking Criteria

	COMMENTS
Marking Criteria	
Introduction     Introduction of student and topic     Presentation of appropriate information (detail level)     Appropriate to audience     Good coverage of background issues  2) Discussion of work achieved	
<ul> <li>Clear indication of deliverables achieved</li> <li>Relationships to plan</li> </ul>	
3) Summary and Further work  • Present a good overview of project  • Clear direction for future	
4) Clarity of presentation  Oral presentation, contact with audience Response to questions Timekeeping	
<ul> <li>5) Use of visual aids</li> <li>Clear representation e.g. text size, format</li> <li>Appropriate use of technology</li> <li>Visual appeal</li> <li>Varied representations e.g. use of diagrams, text</li> </ul>	


### Guide Line For Presentation

#### 1 Introduction

Title

Supervisor

Group Member name



# Educational Aim of the Project

Reason of Choosing Project

Problem

Motivation and need Focus of Area

Advantages (both Parties)



- Ask yourselfx
- What is the purpose of the presentation?
- Central point?
- Who will be attending?
- What do they know?
- What will interest them?
- How much time is available?
- What facilities are available

## Project Objectives

- @Phases
- Software
- @Hardware
- @ Alternatives

May include graphs equations, flow charts



# Budgeting and Planning



#### Questions



@ Ahmad Bilal

Swedishchap.weebly.com

# Refrences



Swedishchap.weebly.com

### Report

- A mini report s also to be submitted by the Members.
- 1 It will be attached in the already available files
- 1 If you have not submitted file cover, kindly do so
- Both project initial presentation and report needs to be approved by your supervisor, before it is represented in represent of Faculty
- Hard copy of Presentation and report, signed by your supervisor, needs to be submitted before your presentation


#### Report

- Soft Copy needs to be submitted via website
- @Swedishchap.weebly.com
- Any question can be asked there

#### @ Remember

The presentation is intended as Proposal presentation and can be accepted altered or rejected as per committee decision

## Report Format



Swedishchap.weebly.com